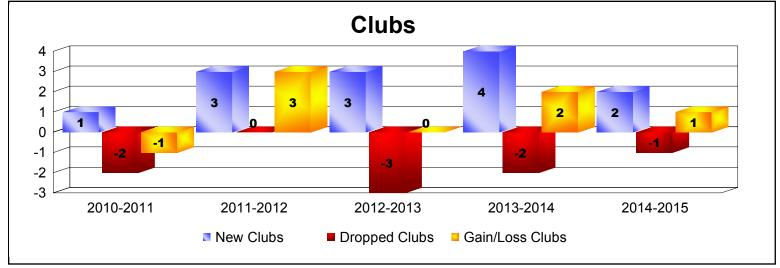
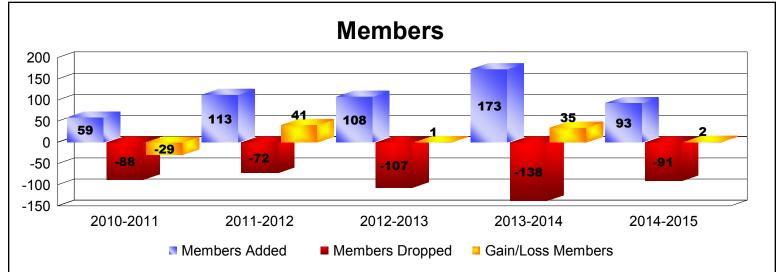
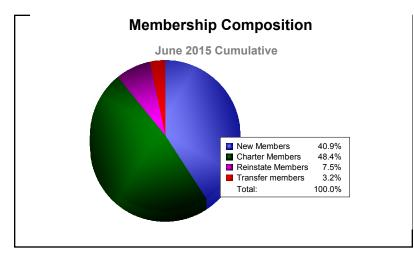
District 415

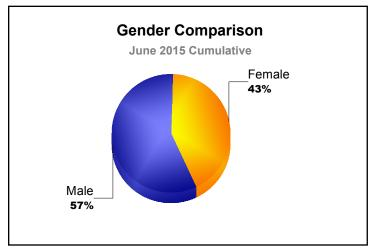
As of June 2015 Cumulative

Year	New Clubs	Dropped Clubs	Gain/ Loss Clubs	New Members	Charter Members	Reinstate Members	Transfer Members	Total Member Added	Total Members Dropped	Gain/ Loss Members
2010-2011	1	-2	-1	29	28	2	0	59	-88	-29
2011-2012	3	0	3	42	63	6	2	113	-72	41
2012-2013	3	-3	0	36	71	1	0	108	-107	1
2013-2014	4	-2	2	67	99	7	0	173	-138	35
2014-2015	2	-1	1	38	45	7	3	93	-91	2
Average	3	-2	1	42	61	5	1	109	-99	10









MBR0065 Page 1 of 1 7/23/2015 9:11:38AM